

OFFERING MEMORANDUM

1310 S. ST ANDREWS PLACE LOS ANGELES, CA 90019



ALEEN MAYELIAN, ESQ. **MAYELIAN GROUP** ANIE@MAYELIANGROUP.COM ALEEN@MAYELIANGROUP.COM 818.442.1678 DRE#02198281

Confidentiality & Disclaimer

All materials and information received or derived from Equity Union Commercial its directors, officers, agents, advisors, affiliates and/ or any third party sources are provided without representation or warranty as to completeness, veracity, or accuracy, condition of the property, compliance or lack of compliance with applicable governmental requirements, developability or suitability, financial performance of the property, projected financial performance of the property for any party's intended use or any and all other matters.

Neither Equity Union Commercial its directors, officers, agents, advisors, or affiliates makes any representation or warranty, express or implied, as to accuracy or completeness of the materials or information provided, derived, or received. Materials and information from any source, whether written or verbal, that may be furnished for review are not a substitute for a party's active conduct of its own due diligence to determine these and other matters of significance to such party. Equity Union Commercial will not investigate or verify any such matters or conduct due diligence for a party unless otherwise agreed in writing.

EACH PARTY SHALL CONDUCT ITS OWN INDEPENDENT INVESTIGATION AND DUE DILIGENCE.

Any party contemplating or under contract or in escrow for a transaction is urged to verify all information and to conduct their own inspections and investigations including through appropriate third party independent professionals selected by such party. All financial data should be verified by the party including by obtaining and reading applicable documents and reports and consulting appropriate independent professionals. Equity Union Commercialmakes no warranties and/or representations regarding the veracity, completeness, or relevance of any financial data or assumptions. Equity Union Commercial does not serve as a financial advisor to any party regarding any proposed transaction.

All data and assumptions regarding financial performance, including that used for financial modeling purposes, may differ from actual data or performance. Any estimates of market rents and/or projected rents that may be provided to a party do not necessarily mean that rents can be established at or increased to that level. Parties must evaluate any applicable contractual and governmental limitations as well as market conditions, vacancy factors and other issues in order to determine rents from or for the property. Legal questions should be discussed by the party with a certified public accountant or tax attorney. Title questions should be discussed by the party with a title officer or attorney. Questions regarding the condition of the property and whether the property complies with applicable governmental requirements should be discussed by the party with appropriate engineers, architects, contractors, other consultants and governmental agencies. All properties and services are marketed by Equity Union Commercial - Encino/Sherman Oaks in compliance with all applicable fair housing and equal opportunity laws.

We obtained the information above from sources we believe to be reliable. However, we have not verified its accuracy and make no guarantee, warranty or representation about it. It is submitted subject to the possibility of errors, omissions, change of price, rental or other conditions, prior sale, lease or financing, or withdrawal without notice. We include projections, opinions, assumptions or estimates for example only, and they may not represent current or future performance of the property. You and your tax and legal advisors should conduct your own investigation of the property and transaction.





TABLE OF CONTENTS

- I. EXECUTIVE SUMMARY
- II. PROPERTY
- III. FINANCIAL OVERVIEW
- IV. COMPARABLES

LISTED BY

ANIE MAYELIAN
MAYELIAN GROUP
ANIE@MAYELIANGROUP.COM
8 1 8 . 9 1 5 . 9 1 1 8
D R E # 0 0 7 7 8 8 2 5

ALEEN MAYELIAN
MAYELIAN GROUP
ALEEN@MAYELIANGROUP.COM
8 1 8 . 4 4 2 . 1 6 7 8
D R E # 0 2 1 9 8 2 8 1

Equity Union Real Estate does not guarantee the accuracy of square footage, lot size, or other information concerning the condition or features of the property provided by the seller or obtained from public records or other sources and the buyer is advised to independently verify the accuracy of that information through personal inspection with appropriate licensed professionals. This is not a solicitation if you are currently working with another broker. Office DRE# 01811831

EXECUTIVE SUMMARY

- Opportunity to develop 43 consisting of ten 2 bedroom/2 bath units, twenty-eight 1 bedroom/1 bath units, and five singles.
- With 35% down, the seller will carry financing for 3 years.
- The property will be delivered with a letter of determination for 43 units.
- The 13,141 sq. foot lot is fully entitled.
- The building will feature subterranean parking, a beautiful lobby, elevator, bicycle room, and rooftop deck with a view of the city.
- Existing structure is a 9-Unit building and two of the units will be delivered vacant at close of escrow!

OFFERED AT

\$2,850,000 |==



PROPERTY HIGHLIGHTS

DDODEDTY/ TVDE

PROPERTY TYPE	Development
UNITS	43
PRICE PER UNIT	\$66,279
RENTABLE SF	±26,862
LOT SF	±13,141
PARKING	27 Spaces
BICYCLE PARKING	48 Spaces



ANIE MAYELIAN MAYELIAN GROUP ANIE@MAYELIANGROUP.COM 818.915.9118 DRE#00778825

ALEEN MAYELIAN MAYELIAN GROUP ALEEN@MAYELIANGROUP.COM 818.442.1678 DRE#02198281

THE PROPERTY

SITE SUMMARY
GALLERY
PLANS
MAPS & AERIALS
DEMOGRAPHICS



MAYELIAN APARTMENT GROUP

*Photos provided are examples only & do not represent actual interiors

SITE SUMMARY

THE OFFERING

Address 1310 S. St. Andrews Pl.

Property Type Development

Assessor's Parcel 5073-008-014

SITE DESCRIPTION

Building Size ±26,862 SF

Price Per Unit \$66,279

Lot Size ±13,141 SF

Zoning LAC2

Parking 27 Spaces

Near Pico & Western

Neighborhood Mid-City

ANIE MAYELIAN MAYELIAN GROUP ANIE@MAYELIANGROUP.COM 818.915.9118 DRE#00778825 ALEEN MAYELIAN MAYELIAN GROUP ALEEN@MAYELIANGROUP.COM 8 1 8 . 4 4 2 . 1 6 7 8 D R E # 0 2 1 9 8 2 8 1



DESCRIPTION

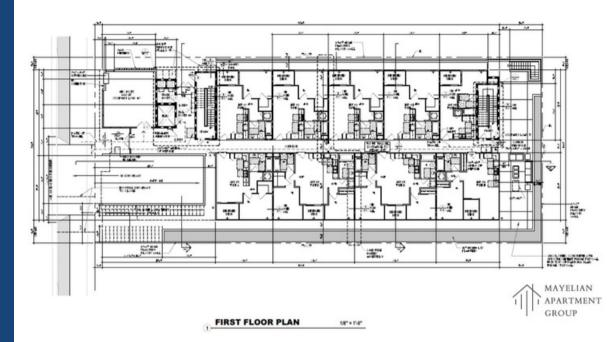
We are pleased to present 1310 S St. Andrews Place in Mid-City. Owner will carry financing for 3 years with 35% down payment. Great opportunity to develop 43 units adjacent to Koreatown. The property will be delivered with a letter of determination for 43 units. The 13,141 sq. foot lot is fully entitled. The building will feature subterranean parking, a beautiful lobby, elevator, bicycle room, and rooftop deck with a view of the City. The building will consist of ten 2 bedroom/2 bath units, twenty-eight 1 bedroom/1 bath units, and five singles. The units will range from approximately 400-860 sq. ft. each and the rentable sq. ft. of the finished building will be about 26,862 sq. ft.! Existing structure is a 9-Unit building and two of the units will be delivered vacant at close of escrow! Please see 43-Unit development plans on page 9.

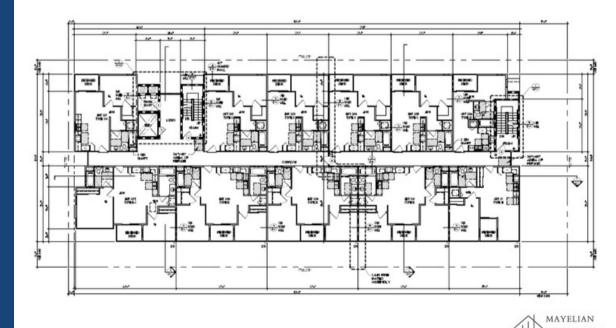


PLANS

MID-CITY DEVELOPMENT OPPORTUNITY - 43 UNITS

Click <u>Here</u> for Plans

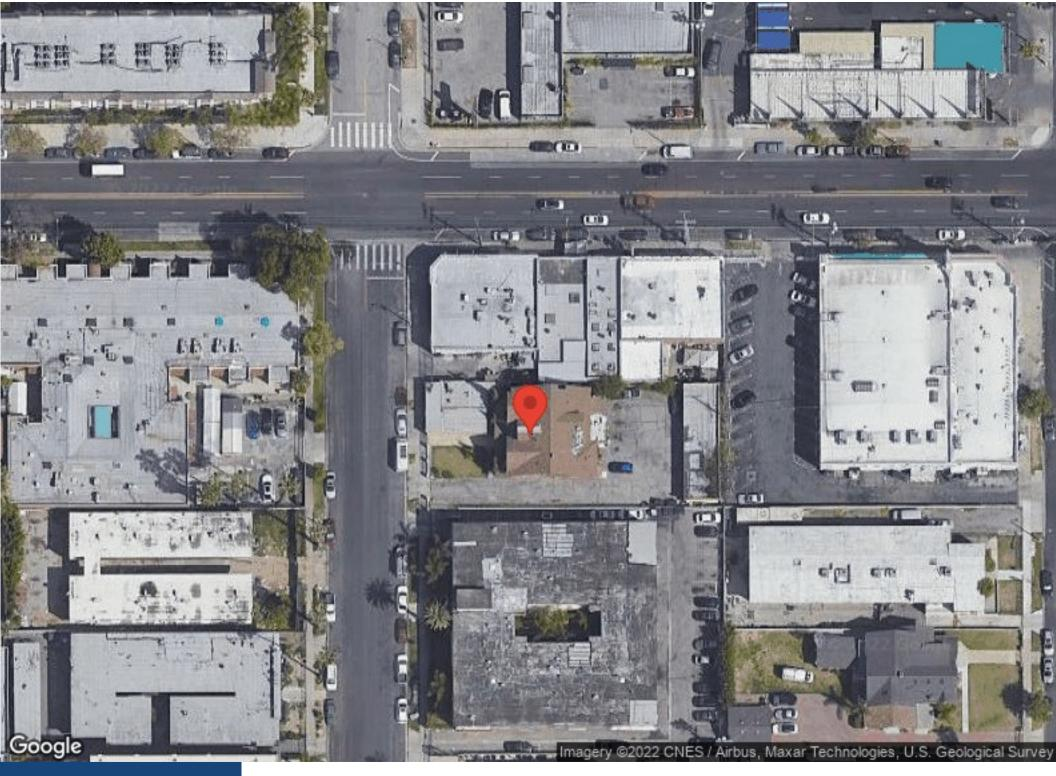




SECOND FLOOR PLAN

1/8" = 1'-0"

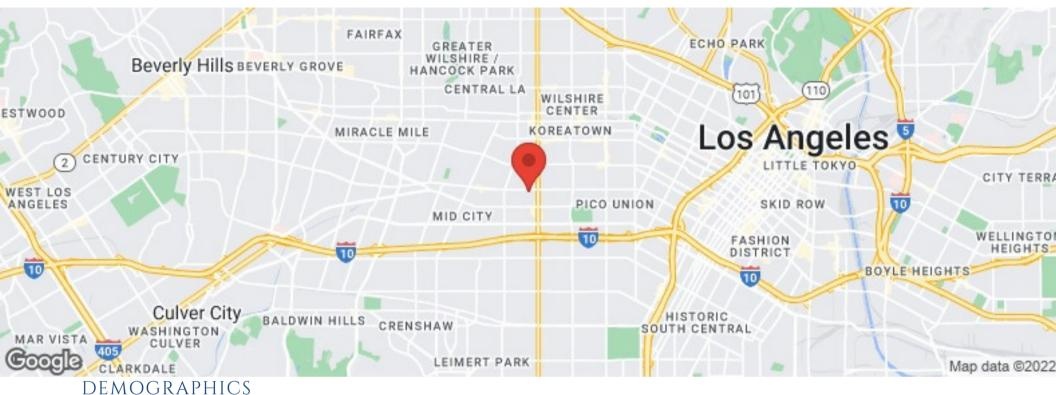
PAGE 9



AERIAL MAP



ST ANDREWS PL




Population	1 Mile	3 Miles	5 Miles
Male	42,306	307,882	654,805
Female	42,311	306,792	646,764
Total Population	84,617	614,674	1,301,569
Age	1 Mile	3 Miles	5 Miles
Ages 0-14	15,360	112,271	228,675
Ages 15-24	10,135	73,632	149,558
Ages 55-64	9,829	67,299	149,601
Ages 65+	10,632	72,478	165,105
Race	1 Mile	3 Miles	5 Miles
White	21,852	190,303	503,767
Black	8,248	74,646	180,656
Am In/AK Nat	258	2,330	4,125
Hawaiian	13	99	158
Hispanic	53,583	374,849	709,448
Multi-Racial	66,240	477,106	907,438

Income	1 Mile	3 Miles	5 Miles
Median	\$33,946	\$35,464	\$38,757
< \$15,000	6,418	45,605	100,462
\$15,000-\$24,999	4,781	36,673	69,531
\$25,000-\$34,999	4,313	29,564	58,637
\$35,000-\$49,999	4,863	33,568	68,020
\$50,000-\$74,999	4,334	32,410	74,508
\$75,000-\$99,999	1,773	16,579	40,206
\$10,0000-\$149,999	1,503	13,309	38,464
\$150,000-\$199,999	586	4,785	14,937
> \$200,000	365	4,749	16,155
Housing	1 Mile	3 Miles	5 Miles
Total	31,831	238,879	536,492
Units Occupied	29,521	220,338	494,663
Owner Occupied	4,522	36,872	106,826
Renter Occupied	24,999	183,466	387,837
Vacant	2,310	18,541	41,829

NEIGHBORHOOD GUIDE

Mid-City Los Angeles is conveniently located close to the I-10 highway, providing convenient access to Downtown Los Angeles, Santa Monica, and LAX. It includes a number of local attractions and entertainment venues from the popular art museums to Crpto.com Arena. The Mid-City area has a scene a great deal of activity with development and mix-use projects.

SHOPS	GROCERIES	BANKS
California Market	Galleria Market	Chase Bank
Midtown Crossing	Smart & Final	Wells Fargo
RESTAURANTS	BARS	HOSPITALS
Chosun Galbee	Rodeo Room	Childrens Hospital Los Angeles Medical Group
Pasta Sisters	R Bar	Los Angeles Surge Hospital
ATTRACTIONS		PARKS
The Wiltern	Rosenheim Mansion	Harold A Henry Park
Catch one	Crypto.com Arena	Hancock Park



ANIE MAYELIAN MAYELIAN GROUP ANIE@MAYELIANGROUP.COM 818.915.9118 DRE#00778825

ALEEN MAYELIAN MAYELIAN GROUP ALEEN@MAYELIANGROUP.COM 818.442.1678 DRE#02198281

FINANCIAL OVERVIEW

RENT ROLL

INCOME & EXPENSE NOTES



RENT ROLL

		Bedroom /	Unit			Proforma
Unit	Unit No.	Bathroom	Sq. Ft.	Affordability Level	Price per Sf	Rent
No. 1	101	1/1	565.00	Extremely Low Income		\$527.00
2	102	1/1	565.00		\$4.00	\$2,260.00
3	103	1/1	565.00	Extremely Low Income		\$527.00
4	104	1/1	565.00		\$4.00	\$2,260.00
5	105	Single / 1	400.00		\$4.25	\$1,700.00
6	106	1/1	630.00		\$4.00	\$2,520.00
7	107	2/2	828.00		\$3.75	\$3,105.00
8	108	2/2	828.00		\$3.75	\$3,105.00
9	109	1/1	560.00		\$4.00	\$2,240.00
10	201	1/1	565.00		\$4.00	\$2,260.00
11	202	1/1	565.00		\$4.00	\$2,260.00
12	203	1/1	565.00	Extremely Low Income		\$527.00
13	204	1/1	565.00		\$4.00	\$2,260.00
14	205	1/1	565.00	Extremely Low Income		\$527.00
15	206	Single / 1	430.00		\$4.25	\$1,827.50
16	207	2/2	800.00		\$3.75	\$3,000.00
17	208	2/2	828.00		\$3.75	\$3,105.00
18	209	2/2	828.00		\$3.75	\$3,105.00
19	210	2/2	828.00		\$3.75	\$3,105.00
20	211	1/1	630.00		\$4.00	\$2,520.00

20	211	1/1	630.00		\$4.00	\$2,520.00
21	301	1/1	565.00		\$4.00	\$2,260.00
22	302	1/1	565.00		\$4.00	\$2,260.00
23	303	1/1	565.00		\$4.00	\$2,260.00
24	304	1/1	565.00	Low Income		\$1,053.00
25	305	1/1	565.00		\$4.00	\$2,260.00
26	306	Single / 1	430.00		\$4.25	\$1,827.50
27	307	2/2	828.00		\$3.75	\$3,105.00
28	308	2/2	828.00		\$3.75	\$3,105.00
29	309	2/2	828.00		\$3.75	\$3,105.00
30	310	2/2	828.00		\$3.75	\$3,105.00
31	311	1/1	670.00		\$4.00	\$2,680.00
32	401	1/1	565.00		\$4.00	\$2,260.00
33	402	1/1	565.00		\$4.00	\$2,260.00
34	403	1/1	565.00		\$4.00	\$2,260.00
35	404	1/1	565.00		\$4.00	\$2,260.00
36	405	1/1	565.00		\$4.00	\$2,260.00
37	406	Single / 1	430.00	Extremely Low Income		\$461.00
38	501	1/1	565.00		\$4.00	\$2,260.00
39	502	1/1	675.00	Low Income		\$1,053.00
40	503	1/1	675.00		\$4.00	\$2,700.00
41	504	1/1	675.00		\$4.00	\$2,700.00
42	505	1/1	675.00		\$4.00	\$2,700.00
43	506	Single / 1	430.00		\$4.25	\$1,827.50

Total Rentable Sq. Footage:	26,862
Proforma Monthly Income:	\$94,762.50
Proforma Gross Income:	\$1,137,150.00

ANIE MAYELIAN
MAYELIAN GROUP
ANIE@MAYELIANGROUP.COM
818.915.9118
DRE#00778825
ALEEN MAYELIAN
MAYELIAN GROUP
ALEEN@MAYELIANGROUP.COM
818.442.1678

DRE#02198281

COMPARABLES

SALE COMPARABLES



Closed ·

1319 S ORANGE GROVE Ave · Los Angeles 90019

33 units \cdot \$774,242/unit \cdot 40,575 sqft \cdot 14,545 sqft lot \cdot \$597.66/sqft \cdot Built in 2022 One block East of

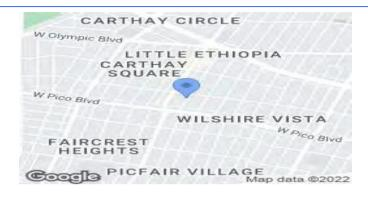
Fairfax Ave. One half block North of Pico Blvd.

List / Sold: **\$25,550,000/\$24,250,000**

126 days on the market

Listing ID: 22145297





MAJOR PRICE REDUCTION!!!! Stunning brand new 33 unit apartment building with an excellent mix of modern residences. The building is comprised of 5 One Bedroom + One Bath Units, 8 Two Bedroom + Two Bath Units, 7 Three Bedroom + Two Bath Units, 8 Loft + Den Units, 4 One + One Bath Penthouses, and 1 Two Bedroom + Two Bath Penthouses. HIVE offers tenants an experience unlike most other properties in the city, with exquisitely designed apartments featuring a variety of amenities including spacious bedrooms and closets, stainless steel appliances, dishwashers, in-unit washers/dryers, balconies and terraces, and select loft units have floor to ceiling windows with unparalleled city views. Community amenities include a beautifully landscaped rooftop deck with breathtaking panoramic views of the city, a state-of-the-art fitness center with an array of modern cardio and weight training equipment. Amazon lockers, secured parking/storage area for bicycles, and two levels of secured/gated parking for 54 vehicles.

Facts & Features

- ·Sold On 10/14/2022
- Original List Price of \$26,395,000
- ·1 Buildinas
- ·Cooling: Central Air
- ·Heating: Central

·Laundry: Washer Included. Drver Included

·Cap Rate: 4.07

•\$1040623 Net Operating Income

Interior

·Appliances: Dishwasher, Microwave, Refrigerator

Annual Expenses

- ·Total Operating Expense: \$487,400
- ·Electric:
- ·Gas:
- ·Furniture Replacement:
- ·Trash:
- ·Cable TV: 01991628
- ·Gardener:
- ·Licenses:

- Insurance:
- ·Maintenance:
- ·Workman's Comp:
- ·Professional Management:
- ·Water/Sewer:
- Other Expense:
- Other Expense Description:

Unit Details

	UNITS	BEDS	BATHS	GARAGE	FURNISHED?	ACTUAL RENT	TOTAL RENT	PRO FORMA
1:	5	1	1		Unfurnished	\$2,680	\$13,402	\$13,402
2:	4	1	1		Unfurnished	\$3,519	\$14,074	\$14,074
3:	8	2	2		Unfurnished	\$3,221	\$25,767	\$25,767
4:	1	2	2		Unfurnished	\$4,750	\$4,750	\$4,750
5:	7	3	2		Unfurnished	\$4,167	\$29,166	\$29,166
6:	8	1	2		Unfurnished	\$4,850	\$38,800	\$38,800

Of Units With:

- ·Separate Electric:
- ·Gas Meters:
- ·Water Meters:
- ·Carpet:
- ·Dishwasher:
- ·Disposal:

- ·Drapes:
- ·Patio:
- ·Ranges:
- ·Refrigerator:
- ·Wall AC:

Additional Information

- ·Standard sale
- ·C19 Beverly Center-Miracle Mile area
- ·Los Angeles County
- ·Parcel # 5086004030

Anie Mayelian

State License #: 00778825 Cell Phone: 818-915-9118 Fax: 818-514-2424

Equity Union

State License #: 01811831 16820 Ventura Blvd. Encino, 91436

Click arrow to display photos





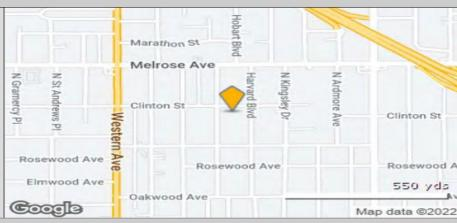
552 N Hobart Blvd

Los Angeles, CA 90004

Sale on 10/18/2022 for \$13,700,000 (\$595.65/SF; \$526,923/Unit) - Research Complete

26 Unit, 23,000 SF Class B Apartments Building Built in Nov 2021





ID: 6184190

SOLD

Sale Date: 10/18/2022

Escrow Length: -

Sale Price: \$13,700,000-Confirmed

Asking Price: -

Price/SF: \$595.65

Price/AC Land Gross: \$39,744,705.54

Percent Leased: 96.2%

GRM/GIM: 15.88/-

Actual Cap Rate: 4.01%

Transfer Tax: \$15,070

Percent Improved: 45.1%

Total Value Assessed: \$4,209,037 in 2021

Sale Type: Investment

Bldg Type: Apartments
Year Built/Age: Built in Nov 2021

RBA: 23,000 SF

Land Area: 0.34 AC (15,015 SF)

Improved Value Assessed \$1,896,445

Land Value Assessed: \$2,312,592 Land Assessed/AC: \$6,708,999

Parcel No: 5521-011-030

Document No: 0996118

Sale History: Sold for \$13,700,000 (\$595.65/SF; \$526,923/Unit) on 10/18/2022

Sold for \$13,000,000 (\$565.22/SF; \$500,000/Unit) on 1/3/2022

Units: 26 Price/Unit: \$526,923

Avg Unit Size: 925 SF Avg Rent/Unit/Mo: \$2,766

SF of all Units: 24,050 Avg Rent/SF/Mo: \$2.99

552 N Hobart Blvd

SOLD

26 Unit, 23,000 SF Class B Apartments Building Built in Nov 2021 (con't)

UNIT MIX AT TIME OF SALE										
Units	Asking Rent		Effective Rent	Concessions						
Bed/Bath # % Avg SF Vacant	Min/Unit Max/Unit Min/SF	Max/SF	Min/Unit Max/Unit Min/SF Max/SF	%						
1/1.0 13 50.0 850 0	\$2,713 \$2,713 \$3.19	\$3.19	\$2,684 \$2,684 \$3.16 \$3.16	1.1%						
1/1.5 13 50.0 1,000 0	\$2,818 \$2,818 \$2.82	\$2.82	\$2,788 \$2,788 \$2.79 \$2.79	1.1%						

CONCESSIONS BY UNIT MIX AT SALE										
		Units			Concessions					
Bed/Bath	# Units	%	Avg SF	Vacant	Monthly Discount -	One Time Concession\$29.00	Concessions %			
1/1.0	13	50.0	850	0	<u>-</u>	\$30.00	1.1%			
1/1.5	13	50.0	1,000	0		450.00	1.1%			

Transaction Notes

This transaction is currently being researched.

On October 18th, 2022 552 N Hobart Blvd sold for \$13.7MM. This property had 26 units at the time of sale, with a price per unit of \$526,923.

The cap rate for this transaction was 4.01%, with an NOI of \$549,370, a GRM of 15.88, and an occupancy of 96%.

The details of this transaction have been verified by sources deemed reliable.

Income Expense Data

Income Gross Scheduled Income+ Other Income Service
-Vacancy Allowance Effective Gross Income

Service -Capital Expenditure Cash Flow

ID: 12061184

Current Building Information

Bldg Type: Apartments

Bldg Status: Built in Nov 2021

Units: 26

Bldg Size: **23,000 SF**

Avg Unit Size: 925 SF

Stories: 4

Avg Vacancy: 0.0%

Typical Floor Size: 6,788 SF

Bldg Vacant: **0 SF**

Metering:

Individually Metered Rent/SF/Yr: -

Zoning: R3 Elevators: 1

Land Area: 0.34 AC

Parking: 29 Covered Spaces are available; Ratio of 1.26/1,000 SF;

1.12/Unit

Expenses: 2022 Combined Tax/Ops @ \$9312.50/unit

Metro Market: Los Angeles

Submarket: East Hollywood MF/East Hollywood MF

County: Los Angeles

CBSA: Los Angeles-Long Beach-Glendale, CA

Owner Type: Individual

Site Amenities: 24 Hour Access, Air Conditioning, Disposal, Elevator, Gated, Hardwood Floors, Heating, Kitchen, Laundry Facilities, Oven, Patio, Property Manager on Site, Refrigerator, Tub/Shower, Washer/Dryer, Washer/Dryer Hookup

Location Information

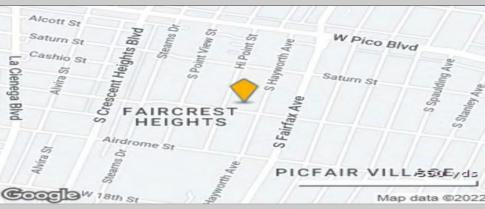
1556 Hi Point St - Olivia Apartments

Los Angeles, CA 90035

Sale on 3/18/2022 for \$32,100,000 (\$554.84/SF) - Research Complete

45 Unit, 57,854 SF Class A Apartments Building Built in Aug 2021





Transaction Details

ID: 5937455

SOLD

Sale Date: 03/18/2022 (121 days on market)

Escrow Length:-

Sale Price: \$32,100,000-Confirmed

Asking Price:-Price/SF:**\$554.84**

Price/AC Land Gross: \$52,042,801.56

Percent Leased:97.8% GRM/GIM: 19.00/-Actual Cap Rate:3.50% Sale Conditions:1031 Exchange

Transfer Tax: **\$35,310** No. of Tenants: 1

Tenants at time of sale: Trion - Olivia Apartments Financing:Down payment of \$32,100,000.00 (100.0%) Legal Desc: Por of lots 24 & 25 trt 3909 bk 44 pg 82

Parcel No: 5068-018-065 Document No: 0316096

Units:45

Avg Unit Size: 1,217 SF SF of all Units: 54,789

Sale Type: Investment Bldg Type: Apartments

Year Built/Age: Built in Aug 2021 57,854

RBA: SF

Land Area: 0.62 AC (26,868 SF)

Percent Improved: 30.9%

Total Value Assessed: \$12,874,612 in 2021

Improved Value Assessed: \$3,980,818 Land Value Assessed: \$8,893,794 Land Assessed/AC: \$14,419,250

Avg Rent/Unit/Mo: \$4,032 Avg Rent/SF/Mo: \$3.31

UNIT MIX AT TIME OF SALE														
Units Asking Rent						Effective Rent			Concessions					
Bed/Bath	#	%	Avg	SF	Vacant	Min/Unit	Max/Unit	Min/SF	Max/SF	Min/Unit	Max/Unit	Min/SF	Max/SF	%
2/2.0	45	100.01,	077		-	-	-	-	-	-	-	-	-	-

1556 Hi Point St - Olivia Apartments

45 Unit, 57,854 SF Class A Apartments Building Built in Aug 2021 (con't)

Transaction Notes

The sales price was confirmed by one of the listing brokers and the buyer's broker. The sale is comprised of the Olivia Apartments totaling 45 units located at 1556 Hi Point st. in Los Angeles, CA. The sales price was reported at \$32.1 million that equates to \$713,333 per unit. The subject property was 97.78% leased at the time of sale. The property contains no deferred

maintenance. The sale was an all-cash transaction.

The in-place cap rate was reported at \$1,689,474, and vacancy factor at 5%; therefore, we were able to calculate the NOI. The GSI was reported at \$1,689,474, and vacancy factor at 5%; therefore, we were able to calculate an approximate totaling operating expenses.

Bldg Type:

Avg Unit Size:

Avg Vacancy:

Bldg Vacant:

Units:

Type:

Zoning:

Land Area:

Apartments

0 SF Owner

1.217 SF

45

2.2%

Trust

LAR3

0.62 AC

The motivation for the seller was their down leg in a 1031 exchange.

The motivation for the buyer was the location to add to their portfolio.

Income Expense Data

Income Gross Scheduled Income+ Other \$1,689,474

-Vacancy Allowance(\$84,474)

Effective Gross Income

Expenses

-Taxes

-Operating Expenses Total Expenses\$481,500

Net Income

Net Operating Income

- Debt \$1.123.500

Service

-Capital Expenditure

Cash Flow

Current Building Information

ID: 11028294

Bldg Status: Built in Aug 2021

Bldg Size: 57,854 SF

Stories: 4

Typical Floor Size: 14,463 SF

Rent/SF/Yr: -

Elevators: 0

Parking: 85 Covered Spaces are available; Ratio of 1.47/1,000 SF; 1.89/Unit

Property Mix: Multi-Family 54,213 SF (93.7%)

Expenses: 2022 Combined Tax/Ops @ \$10700.0/unit

Site Amenities: Air Conditioning, Dishwasher, Fitness Center, Heating, Kitchen, Microwave, Oven, Range, Refrigerator,

Stainless Steel Appliances, Tub/Shower, Washer/Dryer

SOLD



ANIE MAYELIAN
MAYELIAN GROUP
818 915 9118
DRE#00778825
ANIE@MAYELIANGROUP.COM
WWW. MAYELIANGROUP.COM



ALEEN MAYELIAN, ESQ.

MAYELIAN GROUP

818 442 1678

DRE#02198281

ALEEN@MAYELIANGROUP.COM

WWW. MAYELIANGROUP.COM



